The all-new Sportage

F.KE 722

F . KE 721





Exterior design, features & lighting	'K2′	'K3′	'K4′	'GT-line'
17" Alloys (215/65R17)	•			
18" Alloys (235/55R18)	•	•	•	
19" Alloys (235/50R19)		PHEV	PHEV	•
Michelin Tyres	•	PHEV	PHEV	
Continental Tyres	-	•	•	•
Tyre Mobility Kit (TMK)	•	•	•	•
Body Coloured Door Handles	•	•	•	•
Silver Painted Front Bumper & Door Garnish	•	•	-	
Black 'Diamond' Mesh Radiator Grille	•	•	-	_
Silver Painted Rear Skid Plate	•	•	-	
Matt Chrome Coated Front Bumper & Door Garnish	-	-	•	
High Gloss Black 'Diamond' Mesh Radiator Grille		-	•	
Hyper Silver Painted Rear Skid Plate	_	-	•	_
Body Colour Front Bumper & Door Garnish	_	-	_	•
High Gloss Black 'Diamond' Mesh GT-line Radiator Grille	_	-	-	•
Chrome Coated Front & Rear Skid Plate	_	-	-	•
Body Coloured Door Mirrors	•	•	•	_
Gloss Black Door Mirrors	-	-	-	•
Electrically Folding, Adjustable & Heated Door Mirrors with Indicators Lights	•	•	•	•
Roof Rails	•	•	•	•
Trailer Package	•	•	•	•
Standard paint	•	•	-	-
Premium paint	OPT	OPT	٠	٠
Glass				
Tinted Glass (Front Windows & Windshield)	•	•	•	•
Tinted Glass (Rear Windows & Tailgate)	•	-	-	-
Privacy Glass (Rear Windows & Tailgate)	-	•	•	•
All-round Electric Windows with Driver's Auto Up/Down Function	•	-	-	-
All-round Electric Windows with Driver's Auto Up/Down & Safety Function	-	•	•	•
Panoramic Sunroof (Electric One-Touch with Safety Function)	-	-	-	•
Lighting				
LED Headlights with Low & High Projection	•	•	-	
Dual LED Headlights with Intelligent Adaptive High Beams	-	-	•	•
LED Daytime Running Lights	•	•	•	•
Rear Combination Lights (LED & Bulb)	•	•	-	
LED Rear Combination Lights	-	-	•	•
Automatic Headlight Control	•	•	•	•
LED Position Lights	•	•	•	•
LED Front Fog Lights	-	•	•	•
Rear Fog Lamps	•	•	•	•
LED High Mounted Brake Light	•	•	•	•



The Sportage

Interior Features, Seating & Lighting	'K2′	'K3'	'K4′	'GT-line'
Metallic Finish Interior Door Handles	•	•	•	-
Aluminium Pattern Finish to Center Fascia and Door Garnish	-	-	-	•
High Gloss Finish Center Fascia	-	HEV/PHEV	PHEV	•
Central Console Storage	•	•	•	•
Shift by Wire Rotary Dial - Forward, Reverse, Park	-	HEV/PHEV	PHEV	-
Net Hooks	•	•	•	•
Seating & Steering				
Black Premium Cloth Seat Upholstery	•	-	-	-
Black Saturn Cloth & Faux Leather Seat Upholstery	-	•	-	-
ce Coffee Beige Leather Seat Upholstery	-	-	•	-
Suede & Pressed Faux Leather Seat Upholstery	-	-	-	•
Driver Power Adjusted Seat with Lumbar Support	-	•	-	-
Driver Power Adjusted Memory Seat with 2-way Electric Lumbar	-	-	•	•
Front Passenger Power Adjusted Seat	-	•	٠	•
Driver & Front Passenger Seat Height Adjustment	•	•	•	•
Heated Front Seats	-	•	•	•
Heated Rear Seats	-	•	٠	•
/entilated Front Seats	-	-	•	•
All-round Height Adjustable Head Rests	•	•	•	٠
Remote Folding Rear Seats	•	•	•	٠
10:20:40 Split Rear Folding Seats	•	•	•	٠
SOFIX Child Seat Top Tethers & Anchor Fixings Outer Rear Seats	•	•	•	٠
eather Wrapped Steering Wheel	•	•	•	-
D-Shaped Perforated Leather Wrapped Steering Wheel	-	-	-	٠
Heated Steering Wheel	-	•	•	٠
Steering Wheel Mounted Controls	•	•	•	•
Paddle Shifters	-	HEV/PHEV	PHEV	-
lighting				
Front Cabin Light with Sunglasses Holder	•	•	٠	٠
Front Door Courtesy Reflectors	•	•	•	•
Centre Cabin Light	•	•	•	•
uggage Area Light	•	•	•	-
Luggage Area LED Light	-	-	OPT	-
Sunvisors with Vanity Mirror Illumination (Driver & Front Passenger)	•	•	•	•



The Sportage

Multimedia & Information	'K2′	'K3'	'K4′	'GT-line'
8" Touchscreen Infotainment				
12.3" Curved Touchscreen Navigation	•	-	-	
4.2" Integrated LCD Driver Display Screen	•	•	•	•
12.3" Curved Driver Display Screen	•	•	-	-
Telematics System with Kia Connect (UVO)	-	-	•	•
Multi-device Bluetooth® Connection with Voice Recognition & Music Streaming	-	•	•	•
Apple CarPlay [™] and Android Auto [™] with Voice Control	•	•	•	•
6 Speaker Audio System	•	•	•	•
Trip Computer - Distance, Fuel Consumption, Average Speed	•	•	•	•
Digital Clock	-			•
Wireless Mobile Phone Charger	•	•	•	•
Front USB Charge Port & 12V Socket in Centre Console	-	-	•	•
Rear USB Charger Ports X2	•	•	•	•
	-	•	•	•
Kia Connect Features				
Vehicle Locator - Find My Car	-	•	•	•
Vehicle Status - Doors (Locked/ Unlocked), Ignition (On/Off)	-	•	•	•
Push Notifications - Alarm Triggered, Vehicle Diagnostics	-	•	•	•
Driver Behavior Insights - Previous Journeys, Average Speed, Distance, Time in Transit	-	٠	•	•
Journey Planner Syncing with Vehicle Satellite Navigation	-	•	•	•
Conveniences Security				
Driver Controlled Central Door Locking	•	•	•	•
Remote Central Door Locking with Fold-away Key	•	•	-	-
Engine Start/Stop Button with Smart Entry System	-	-	•	•
Visible Vehicle Identification Number (VIN)	٠	•	•	•
Door Deadlocks	٠	•	•	•
Interior Door Lock/Unlock Function	•	•	•	•
Child Safety Rear Door Locks	٠	٠	•	•
Speed Sensing Auto Door Locking	•	•	•	•
Electric & Electronic				
Forward Collision Avoidance Assist (FCA) - City/Pedestrian/Cyclist	•	•	•	•
Forward Collision Avoidance Assist (FCA) - Turning	-	HEV/PHEV	PHEV	
Lane Keep Assist System (LKAS)	•	•	•	•
Lane Follow Assist (LFA)	•	•	•	•
Parking Distance Warning Sensors (Reverse and Forward)	•	•	•	•
Reversing Camera System with Dynamic Guidelines	•	•	•	•
Cruise Control & Speed Limiter	•	•	•	•
Intelligent Stop & Go (ISG)	•	•	•	•
Navigation Based Smart Cruise Control with Stop & Go Functionality	-	HEV/PHEV	PHEV	
Highway Driving Assist (HDA)		HEV/PHEV	PHEV	
	_		1 1 IL V	



The Sportage

Movement that inspires

Conveniences (Continued)	'K2′	'K3′	'K4′	'GT-line'
High Beam Assist (HBA)	•	•	•	•
Auto-dimming Rear-view Mirror	•	•	•	•
Low Washer Fluid Warning	•	•	•	•
Rain Sensing Front Wipers	•	•	•	•
Tyre Pressure Monitoring System (TPMS)	•	•	•	•
Manual Speed Limit Assist (MSLA)	•	•	•	•
Intelligent Speed Limit Assist (ISLA)	•	•	•	•
Driver Attention Warning (DAW)	•	•	•	•
Smart Power Tailgate with Adjustable Height	-	-	-	•
Drive Mode Select	•	٠	•	•
Ventilation				
Dual Automatic Air Conditioning	٠	٠	•	•
Automatic Window Defog System	٠	٠	•	•
Rear Ventilation Duct	٠	٠	٠	•
Air Filter	•	•	•	•
Chassis & Safety				
Brake System				
Front Discs - 17"	•	•	•	•
Rear Discs - 16"	٠	٠	•	•
Electronic Parking Brake (EPB) With Auto Hold Function	٠	٠	•	•
Active Safety System				
Anti-Lock Braking System (ABS) with Electronic Brakeforce Distribution (EBS)	•	•	•	•
Electronic Stability Control (ESC) with Downhill Brake Control (DBC)	•	•	•	•
Hill-Start Assist Control (HAC)	•	•	•	•
Emergency Stop Signalling (ESS)	•	•	•	•
Trailer Stability Assist (TSA)	•	•	•	•
Multi-Collision Brake (MCB)	•	•	•	•
Steering System				
Motor Driven Power Steering	•	•	•	•
Tilt & Telescopic Steering Wheel Adjustment	•	•	•	•
Airbags				
Twin Front Airbags	•	•	•	•
Twin Front Side Airbags	•	•	•	•
Twin Curtain Airbags with Roll-over Sensor	•	•	•	•
All-round 3-point Seatbelts	•	•	•	•
Read Door Child Locks	•	•	•	•
Height Adjustable Front Seatbelts	•	•	•	•
Impact Sensing Auto Door Unlocking	•	•	•	•
	•	*	•	•



The Sportage

Technical specifications

	'K3 HEV'	'K3/ K4 PHEV'	'K2/ K3/ K4/ GT-line'
Engine			
	1.6 T-GDi HEV 2WD	1.6 T-GDi PHEV 4WD	1.6 CRDi MHEV Diesel 2WD
Drivetrain			
Cubic capacity	1,598	1,598	1,598
Max. power, ps at rpm	230 / 5500	265 / 5500	136 / 4000
Max. torquer, Nm at rpm	350/ 1500-4500	350/ 1500-4500	320/ 2000-2250
6 speed Manual	-	-	٠
6 speed Automatic	•	•	-
Gear Ratios			
1st	4.639	4.639	TBC
2nd	2.826	2.826	TBC
3rd	1.841	1.841	TBC
4th	1.386	1.386	TBC
5th	1.000	1.000	TBC
6th	0.772	0.772	TBC
7th	-	-	TBC
Reverse	3.385	3.385	TBC
Final Gear Ratio	3.320	3.368	TBC
Suspension & Tyres			
Front suspension	McPherson	McPherson	McPherson
Rear suspension	Multi-Link	Multi-Link	Multi-Link
17" tyres	-	-	215/65R17
18" tyres	235/55R18	-	235/55R18
19" tyres	-	235/50R19	235/50R19
Fuel			
Fuel Type	Petrol HEV	Petrol PHEV	Diesel
Fuel tank capacity, litres	52	42	54
Selective Catalytic Reduction (SCR)	-	-	•
SCR tank capacity, litres	-	-	TBC
Regulated Emissions			
Carbon Monoxide (mg/km)	128.7	118.2	TBC
Total Hydrocarbons (mg/km)	11	9.9	TBC
Nitrogen Oxide (mg/km)	28.3	6.2	TBC
Total Hydrocarbons + Nitrogen Oxide (mg/km)	-	-	TBC
Particulate Matter (mg/km)	0.20	0.20	TBC



The Sportage

Technical specifications

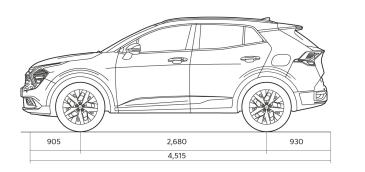
	'K3 HEV'	'K3/ K4 PHEV'	'K2/ K3/ K4/ GT-line'
Engine			
	1.6 T-GDi HEV 2WD	1.6 T-GDi PHEV 4WD	1.6 CRDi MHEV Diesel 2WD
Battery			
Battery	1.49kWh Li-ion polymer battery	13.8kWh Li-ion polymer battery	-
Hybrid Type	TMED	TMED	LIPB
Electric Range EV Mode (km)	70	-	-
Drive Motor Max Power(kW)	44.2	66.9	12.5
Capacity (Ah)	5.5	38.3	9.7
Nominal Voltage (V)	270	360	45
Battery Weight (kg)	37.5	14-	12
Number of Cells	TBC	TBC	-
Battery Position	Under rear seat	Under Cabin Area	-
Charging			
3-pin AC Emergency Charger	-	AC single-phase charging up to 2.3kW	-
3-pin AC Emergency Charge Time (2.3kW)	-	5hrs 45mins (10% → 100%)	-
Type 2 AC Charger	-	AC single-phase charging up to 7.2kW	-
Type 2 AC Charge Time (7.2kW)	-	1hrs 45mins (10% → 100%)	-
Charging Cables Type 2 to Type 2 charger (5m cable length)		•	
Type 2 to Type 2 charger (5th cable length)		•	-
WLTP Fuel Consumption, Emissions And Performance Informationd			
Maximum speed (km/h)	193	191	TBC
Acceleration 0-100km/h (seconds)	8	8.2	TBC
Fuel Consumption - Low (I/100km)	5.9	-	TBC
Fuel Consumption - Medium (I/100km)	4.8	-	TBC
Fuel Consumption - High (I/100km)	4.9	-	TBC
Fuel Consumption - Extra High (I/100km)	6.9	-	TBC
Fuel Consumption - Combined (I/100km)	5.7	-	TBC
Fuel Consumption - Wighted Combined (I/100km)	-	1.1	TBC
Regulated Emission Standard	Euro-6d	Euro-6d	TBC
Carbon Dioxide (CO ²) Emissions (g/km)	129	25	TBC
Electric Energy Consumption, Weighted (Wh/km)	-	169	TBC
	_	16.9	TBC
Electric Energy Consumption, Weighted (kWh/100km) Electric Range , EAER Weighted (km)	-	16.9 70	TBC TBC

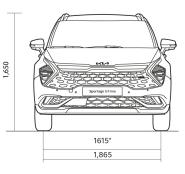



The Sportage

Technical specifications

	'K3 HEV'	'K3/ K4 PHEV'	'K2', 'K3', 'K4'	'GT-line'
Dimensions, Weight & Capacity				
Length (mm)	4,515	4,515	4,515	4,515
Width (mm)	1,865	1,865	1,865	1,865
Height (mm)	1,650	1,650	1,650	1,650
Wheelbase (mm)	2,680	2,680	2,680	2,680
Overhang front / rear (mm)	905 / 930	905 / 930	905 / 930	905 / 930
Head room first row / second row	1,008 / 998	1,008 / 998	1,008 / 998	1,008 / 998
Shoulder room first row / second row	1,461 / 1,414	1,461 / 1,414	1,461 / 1,414	1,461 / 1,414
Leg room first row / second row	1,052 / 996	1,052 / 996	1,052 / 996	1,052 / 996
Gross vehicle weight limit (kg)	2,175	TBC	2,110	2,145
Kerb weight (kg)	1,704	TBC	1,640	1,668
Gross train weight (kg)	3,825	TBC	3,760	4,095
Maximum braked trailer weight (kg)	1,650	TBC	1,650	1,650
Maximum un-braked trailer weight (kg)	750	TBC	750	750
Maximum tow ball weight (kg)	100	TBC	100	100
Luggage compartment capacity, rear seats upright, litres	587	540	571	526
Luggage compartment capacity, rear seats folded, litres	1,776	1,715	1,760	1,715







*with 18" (18" not applicable on Plug-in Hybrid)



The Sportage

Model Comparison

EXTERIOR BODY COLOURS



Casa White Pearl (K2, K3)**



Penta Metal (K2, K3, K4, GT-line)



Black Pearl (K2, K3, K4, GT-line)



Lunar Silver (K2, K3, K4, GT-line))



Infra Red (K2, K3, K4, GT-line)



Yuka Steel Grey



Deluxe White Pearl (K3 P/HEV, K4, GT-line)



Orange Fusion (GT-line)





INTERIOR TRIM

(K3, K4)



K2 - Black Premium Cloth Seat Upholstery



K3 - Black Saturn Cloth & Faux Leather Seat Upholstery

WHEEL DESIGN



K4 - Ice Coffee Beige Leather Seat Upholstery



GT-line - Suede & Pressed Faux Leather Seat Upholstery



K2 - 17" Alloys



K3, K4 - 18" Alloys



K3, K4 PHEV - 19" Alloys



GT-line - 19" Alloy





Please note that whilst every care has been taken to ensure that these specifications are current and correct, occasionally specification changes occur that may not be reflected in this document. Please check in the showroom and with your dealer that your chosen model has your required specification. Images are for illustrative purposes only and may not be to Irish specification.