



### **Customer Notice:**

Dear customer,

The enclosed Price and Equipment Guide reflects Irish pricing and specification in normal circumstances.

Please be advised however, Opel is impacted by temporary challenges in the global supply chain, including certain component shortages. Unfortunately, in the first instance, this means some customers may experience significant delays to delivery.

In the second instance, due to the present production challenges, some options for models across the Opel range are unavailable until further notice. Furthermore, Opel may temporarily offer vehicles with substituted equipment or features in place of standard equipment, or may suspend features temporarily.

These are measures taken to secure production of vehicles for customers.

As information becomes available from our manufacturer and working with our partners in the Opel Dealer Network in Ireland, Opel Ireland will endeavour to keep customers up to date regarding the order status and equipment featured on their new vehicles.



### **CONTENTS**

DISCOVER THE OPEL VIVARO.

With the Opel Vivaro, you get the job done effectively and with the efficiency of a pro. Highly flexible, and packed with comfort and convenience features, the Vivaro offers business users a voluminous cargo area and hefty payloads to contribute to your productivity.

Range and prices

In-car technology and entertainment

Colours

Exterior styling and features

Technical Data

Comfort and convenience

Lighting and visibility

Trims, colours, wheels and tyres

#### E&OE November 2022.

The content in this specification and price guide is for information purposes only. Our products are continually updated and changes may be made to the specifications at any time. If you require any specific feature, you must consult your authorised Opel Dealer who is regularly updated with any change in specification. Specifications are subject to change without notice. Images are used for illustrative purposes only. Vehicles illustrated may not necessarily reflect the correct specification. Contact your local Opel dealer for details.



## **OPEL VIVARO RANGE PRICES**

| PANEL VAN                    | Transmission   | Fuel Type | Annual Road Tax € | RRSP* from € |
|------------------------------|----------------|-----------|-------------------|--------------|
| KOMFORT                      |                |           |                   |              |
| Panel Van Komfort 2900 L1H1  | 6-speed manual | Diesel    | €333              | €33,595      |
| Panel Van Komfort 2900 L2H1  | 6-speed manual | Diesel    | €333              | €34,595      |
| Panel Van Komfort 2700 L1H1  | 6-speed manual | Diesel    | €333              | €34,895      |
| Panel Van Komfort 3100 L2H1  | 6-speed manual | Diesel    | €333              | €37,745      |
| SPORTIVE                     |                |           |                   |              |
| Panel Van Sportive 2700 L1H1 | 6-speed manual | Diesel    | €333              | €36,695      |
| Panel Van Sportive 2900 L1H1 | 6-speed manual | Diesel    | €333              | €35,395      |
| Panel Van Sportive 2900 L2H1 | 6-speed manual | Diesel    | €333              | €36,395      |
| Panel Van Sportive 3100 L2H1 | 6-speed manual | Diesel    | €333              | €39,545      |

<sup>\*</sup>Recommended Retail Selling Price does not include Dealer delivery related charges, metallic paint or tyre recycling levy. RRSP price excludes the recommended cost of Pre-Delivery-Inspection, number plates and delivery to an Opel Dealer. Prices effective November 2022. E&OE 19/04/2022. Prices are subject to alteration or change without notice or obligation.



# **SUMMARY EQUIPMENT BY TRIM**

#### **OPEL VIVARO SPORTIVE**

#### **Comfort & Convenience**

Manual air conditioning Acoustic PVB style windscreen

#### **In-Car Technology & Entertainment**

LCD white instrument panel
7" Multimedia radio with Apple CarPlay ™ and Android Auto ™
USB connectivity

#### **Exterior Styling & Features**

Body colour door handles
Body colour front and painted rear bumpers (L1H1)
Body colour front and half painted rear bumpers (L2H1)
Body colour side protectors
Uplevel front grille with chrome elements
17" Steel wheel

#### **Lighting & Visibility**

LED daytime running lamps
Intermitting wipers
Rear parking sensors
Electrically adjustable, heated, electrically folding exterior mirrors
180' camera

#### **OPEL VIVARO KOMFORT**

#### Safety and security

Driver and passenger airbag
ABS, ESP, Electronic Brake Force Distribution
Full size spare wheel
Solid bulkhead
Hill Assist
Cruise control and programmable speed limiter
Driver drowsiness control - coffee cup alert
Theft deterrent alarm
Tyre pressure monitoring system

#### **Comfort & Convenience**

Manual Air Conditioning Manual 6-way driver's seat adjustment: fore / aft, up / down, reclining seat Electrically operated driver and passenger windows

#### **Interior Features**

Curitiba Tritone Grey cloth / Carla Black vinyl trim: bi-tone dashboard

E&OF November 2022.

#### **In-Car Technology & Entertainment**

DAB digital radio Bluetooth

7" Multimedia radio with Apple CarPlay ™ and Android Auto ™

#### **Exterior Styling & Features**

Black door handles + side mirrors
Black front and rear bumpers
16" steel wheels
Left hand and right hand side sliding doors
Solid rear doors: 180° opening, unglazed

#### **Lighting & Visibility**

Halogen front headlamps with halogen daytime running lamps Electrically adjustable, heated, manually folding exterior mirrors Rear parking sensors



# YOUR NEW VIVARO IN DETAIL: SAFETY & SECURITY

|  |                                 | КОМ                             | FORT                            |                                 | SPORTIVE                        |                                 |                                 |                                 |  |
|--|---------------------------------|---------------------------------|---------------------------------|---------------------------------|---------------------------------|---------------------------------|---------------------------------|---------------------------------|--|
| SAFETY / SECURITY FEATURES   | 1.5 TURBO<br>2900 100HP<br>L1H1 | 1.5 TURBO<br>2900 100HP<br>L2H1 | 1.5 TURBO<br>2700 120HP<br>L1H1 | 2.0 TURBO<br>3100 145HP<br>L2H1 | 1.5 TURBO<br>2700 120HP<br>L1H1 | 2.0 TURBO<br>3100 145HP<br>L2H1 | 1.5 TURBO<br>2900 100HP<br>L1H1 | 1.5 TURBO<br>2900 100HP<br>L2H1 |  |
| ABS / Electronic Stability Programme (ESP) / Electronic Braking Distribution (EBD) | •                               | •                               | •                               | •                               | •                               | •                               | •                               | •                               |  |
| Driver's airbag  | •                               | •                               | •                               | •                               | •                               | •                               | •                               | •                               |  |
| Passenger airbag   | •                               | •                               | •                               | •                               | •                               | •                               | •                               | •                               |  |
| Cruise control and programmable speed limiter                                      | •                               | •                               | •                               | •                               | •                               | •                               | •                               | •                               |  |
| Remote central locking   | •                               | •                               | •                               | •                               | •                               | •                               | •                               | •                               |  |
| Two-keys: foldable   | •                               | •                               | •                               | •                               | •                               | •                               | •                               | •                               |  |
| Deadlocking for passenger and rear area (including sliding doors)                  | •                               | •                               | •                               | •                               | •                               | •                               | •                               | •                               |  |
| Hill start assist with manual parking brake  | •                               | •                               | •                               | •                               | •                               | •                               | •                               | •                               |  |
| Laminated windscreen   | •                               | •                               | •                               | •                               | •                               | •                               | •                               | •                               |  |
| Full size spare wheel  | •                               | •                               | •                               | •                               | •                               | •                               | •                               | •                               |  |
| Driver drowsiness control - coffee cup alert                                       | •                               | •                               | •                               | •                               |                                 |                                 |                                 |                                 |  |
| Theft deterrent alarm  | •                               | •                               | •                               | •                               | •                               | •                               | •                               | •                               |  |
| Tyre Pressure Monitoring Sensor  | •                               | •                               | •                               | •                               | •                               | •                               | •                               | •                               |  |
| Solid bulkead without window   | •                               | •                               | •                               | •                               | •                               | •                               | •                               | •                               |  |



## YOUR NEW VIVARO IN DETAIL: COMFORT & CONVENIENCE

|   |   | КОМ                             | FORT                            | SPORTIVE                        |                                 |                                 |                                 |                                 |
|---|---|---------------------------------|---------------------------------|---------------------------------|---------------------------------|---------------------------------|---------------------------------|---------------------------------|
| COMFORT & CONVENIENCE FEATURES  |   | 1.5 TURBO<br>2900 100HP<br>L2H1 | 1.5 TURBO<br>2700 120HP<br>L1H1 | 2.0 TURBO<br>3100 145HP<br>L2H1 | 1.5 TURBO<br>2700 120HP<br>L1H1 | 2.0 TURBO<br>3100 145HP<br>L2H1 | 1.5 TURBO<br>2900 100HP<br>L1H1 | 1.5 TURBO<br>2900 100HP<br>L2H1 |
| Power-assisted steering   | • | •                               | •                               | •                               | •                               | •                               | •                               | •                               |
| Steering colum adjustable for reach / rake  | • | •                               | •                               | •                               | •                               | •                               | •                               | •                               |
| Steering wheel audio / phone / cruise controls                                    | • | •                               | •                               | •                               | •                               | •                               | •                               | •                               |
| Manual air conditioning   | • | •                               | •                               | •                               | •                               | •                               | •                               | •                               |
| Privacy glass (30% opacity)   | • | •                               | •                               | •                               | •                               | •                               | •                               | •                               |
| Acoustic PVB style windshield   |   |                                 |                                 |                                 | •                               | •                               | •                               | •                               |
| Manual 6-way driver's seat adjustment: fore/aft, up/down with reclining seat back | • | •                               | •                               | •                               | •                               | •                               | •                               | •                               |
| Driver's seat armrest   | • | •                               | •                               | •                               | •                               | •                               | •                               | •                               |
| Passenger bench seat with storage   | • | •                               | •                               | •                               |                                 | •                               | •                               | •                               |
| Electrically operated driver and passenger windows: one touch                     | • | •                               | •                               | •                               | •                               | •                               | •                               | •                               |

### YOUR NEW VIVARO IN DETAIL: INTERIOR FEATURES

| INTERIOR FEATURES   |                                 | КОМ                             | FORT                            |                                 | SPORTIVE                        |                                 |                                 |                                 |  |
|---|---------------------------------|---------------------------------|---------------------------------|---------------------------------|---------------------------------|---------------------------------|---------------------------------|---------------------------------|--|
|   | 1.5 TURBO<br>2900 100HP<br>L1H1 | 1.5 TURBO<br>2900 100HP<br>L2H1 | 1.5 TURBO<br>2700 120HP<br>L1H1 | 2.0 TURBO<br>3100 145HP<br>L2H1 | 1.5 TURBO<br>2700 120HP<br>L1H1 | 2.0 TURBO<br>3100 145HP<br>L2H1 | 1.5 TURBO<br>2900 100HP<br>L1H1 | 1.5 TURBO<br>2900 100HP<br>L2H1 |  |
| Driver and passenger sunvisor without vanity mirror                     | •                               | •                               | •                               | •                               | •                               | •                               | •                               | •                               |  |
| Curitiba Tritone Grey cloth / Carla Black vinyl trim: bi-tone dashboard | •                               | •                               | •                               | •                               | •                               | •                               | •                               | •                               |  |



### YOUR NEW VIVARO IN DETAIL: IN-CAR TECHNOLOGY & ENTERTAINMENT

|  |   | КОМ                             | FORT                            |                                 | SPORTIVE                        |                                 |                                 |                                 |  |
|--|---|---------------------------------|---------------------------------|---------------------------------|---------------------------------|---------------------------------|---------------------------------|---------------------------------|--|
| IN-CAR TECHNOLOGY & ENTERTAINMENT FEATURES |   | 1.5 TURBO<br>2900 100HP<br>L2H1 | 1.5 TURBO<br>2700 120HP<br>L1H1 | 2.0 TURBO<br>3100 145HP<br>L2H1 | 1.5 TURBO<br>2700 120HP<br>L1H1 | 2.0 TURBO<br>3100 145HP<br>L2H1 | 1.5 TURBO<br>2900 100HP<br>L1H1 | 1.5 TURBO<br>2900 100HP<br>L2H1 |  |
| Trip computer                              | • | •                               | •                               | •                               | •                               | •                               | •                               | •                               |  |
| Speedometer and rev counter                | • | •                               | •                               | •                               | •                               | •                               | •                               | •                               |  |
| Fuel gauge with low-fuel warning light     | • | •                               | •                               | •                               | •                               | •                               | •                               | •                               |  |
| DAB digital radio                          | • | •                               | •                               | •                               | •                               | •                               | •                               | •                               |  |
| LCD white text instrument panel            | • | •                               | •                               | •                               | •                               | •                               | •                               | •                               |  |
| Bluetooth® audio streaming                 | • | •                               | •                               | •                               | •                               | •                               | •                               | •                               |  |
| 7" colour touchscreen                      | • | •                               | •                               | •                               | •                               | •                               | •                               | •                               |  |
| Apple Car Play™ / Android Auto™            | • | •                               | •                               | •                               | •                               | •                               | •                               | •                               |  |
| USB audio connection: frt console          | • | •                               | •                               | •                               | •                               | •                               | •                               | •                               |  |
| Four speakers                              | • | •                               | •                               | •                               | •                               | •                               | •                               | •                               |  |



# YOUR NEW VIVARO IN DETAIL: EXTERIOR STYLING & FEATURES

|   |   | КОМ                             | FORT                            |                                 | SPORTIVE                        |                                 |                                 |                                 |  |
|---|---|---------------------------------|---------------------------------|---------------------------------|---------------------------------|---------------------------------|---------------------------------|---------------------------------|--|
| EXTERIOR STYLING & FEATURES                     |   | 1.5 TURBO<br>2900 100HP<br>L2H1 | 1.5 TURBO<br>2700 120HP<br>L1H1 | 2.0 TURBO<br>3100 145HP<br>L2H1 | 1.5 TURBO<br>2700 120HP<br>L1H1 | 2.0 TURBO<br>3100 145HP<br>L2H1 | 1.5 TURBO<br>2900 100HP<br>L1H1 | 1.5 TURBO<br>2900 100HP<br>L2H1 |  |
| Black door handles                              | • | •                               | •                               | •                               |                                 |                                 |                                 |                                 |  |
| Body colour door handles                        |   |                                 |                                 |                                 | •                               | •                               | •                               | •                               |  |
| Black side mirrors                              | • | •                               | •                               | •                               |                                 |                                 |                                 |                                 |  |
| Black front and rear bumpers                    | • | •                               | •                               | •                               |                                 |                                 |                                 |                                 |  |
| Body-colour front and painted rear bumpers      |   |                                 |                                 |                                 | •                               |                                 | •                               |                                 |  |
| Body-colour front and half painted rear bumpers |   |                                 |                                 |                                 |                                 | •                               |                                 | •                               |  |
| Black tinted side protectors                    | • | •                               | •                               | •                               |                                 |                                 |                                 |                                 |  |
| Body colour side protectors                     |   |                                 |                                 |                                 | •                               | •                               | •                               | •                               |  |
| Uplevel front grille with chrome elements       |   |                                 |                                 |                                 | •                               | •                               | •                               | •                               |  |
| 16" steel wheel                                 | • | •                               | •                               | •                               |                                 |                                 |                                 |                                 |  |
| 17" Steel Wheel                                 |   |                                 |                                 |                                 | •                               | •                               | •                               | •                               |  |
| Left hand side sliding door                     | • | •                               | •                               | •                               | •                               | •                               | •                               | •                               |  |
| Right hand side sliding door                    | • | •                               | •                               | •                               | •                               | •                               | •                               | •                               |  |
| Solid rear doors: 1800 opening, unglazed        | • | •                               | •                               | •                               | •                               | •                               | •                               | •                               |  |
| Short roof antenna                              | • | •                               | •                               | •                               | •                               | •                               | •                               | •                               |  |




## YOUR NEW VIVARO IN DETAIL: LIGHTING & VISIBILITY

|  |   | КОМ                             | FORT                            | SPORTIVE                        |                                 |                                 |                                 |                                 |
|--|---|---------------------------------|---------------------------------|---------------------------------|---------------------------------|---------------------------------|---------------------------------|---------------------------------|
| LIGHTING & VISIBILITY FEATURES                         |   | 1.5 TURBO<br>2900 100HP<br>L2H1 | 1.5 TURBO<br>2700 120HP<br>L1H1 | 2.0 TURBO<br>3100 145HP<br>L2H1 | 1.5 TURBO<br>2700 120HP<br>L1H1 | 2.0 TURBO<br>3100 145HP<br>L2H1 | 1.5 TURBO<br>2900 100HP<br>L1H1 | 1.5 TURBO<br>2900<br>100HP L2H1 |
| Halogen front headlamps: halogen daytime running lamps | • | •                               | •                               | •                               |                                 |                                 |                                 |                                 |
| Halogen front headlamps: LED daytime running lamps     |   |                                 |                                 |                                 | •                               | •                               | •                               | •                               |
| Front fog lights                                       |   |                                 |                                 |                                 | •                               |                                 | •                               | •                               |
| Intermitting wipers                                    |   |                                 |                                 |                                 | •                               | •                               | •                               | •                               |
| 180' Camera  |   |                                 |                                 |                                 | •                               | •                               | •                               | •                               |
| Rear parking distance sensors                          | • | •                               | •                               | •                               | •                               | •                               | •                               | •                               |
| Electric, heated, manually folding exterior mirrors    | • | •                               | •                               | •                               |                                 |                                 |                                 |                                 |
| Electric, heated, electric folding exterior mirrors    |   |                                 |                                 |                                 | •                               |                                 | •                               | •                               |



# **INTERIOR TRIM**\*



Fabric Curitiba Tritone Grey / Vinyl Carla Black; Bitone Dashboardinterior trim standard on Komfort and Sportive models.

# **WHEELS & TYRES**

| WHEELS |   | KOMFORT | SPORTIVE |
|--------|---|---------|----------|
|        | <ul> <li>16" grey steel wheel with black hubcap</li> <li>215 / 65 R 16 tyres</li> <li>Full size spare wheel included</li> </ul> | •       |          |
|        | <ul> <li>17" steel wheel with black hubcap</li> <li>215 / 60 R 17 tyres</li> <li>Full size spare wheel included</li> </ul>      |         | •        |

E&OE November 2022. \*Models, trims and wheels shown for illustration purposes only and may include optional extras.



## **CHOOSE YOUR EXTERIOR COLOUR**



White Jade Solid



Two coat metallic\*



**Quartz Grey**Two coat metallic\*



Flaming Red
Special metallic paint\*



Moonstone Grey
Two coat metallic\*

E&OE November 2022. Images shown for illustration purposes only. Please discuss colours available with your local Opel Dealer. \*Optional at extra cost. Standard paint at no optional extra cost. Due to the limitations of the printing process, the colours reproduced may vary slightly from the actual paint colour and trim material. As a result, they should be used as a guide only. Your Opel dealer has a comprehensive display of paint finishes.



# **ENGINES: PERFORMANCE, FUEL ECONOMY AND EMISSIONS**

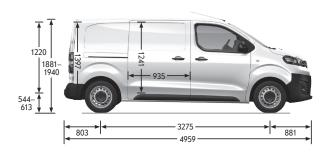
|   |  | KOMFORT SPORTIVE  |                                 |                                 |                                 |                                 |                                 |                                 |                                 |  |  |  |  |
|---|--|---|---------------------------------|---------------------------------|---------------------------------|---------------------------------|---------------------------------|---------------------------------|---------------------------------|--|--|--|--|
| VERSION   | 1.5 TURBO<br>2700 100HP<br>L1H1  | 1.5 TURBO<br>2900 100HP<br>L1H1                               | 1.5 TURBO<br>2900 100HP<br>L2H1 | 1.5 TURBO<br>2700 120HP<br>L1H1 | 2.0 TURBO<br>3100 145HP<br>L2H1 | 1.5 TURBO<br>2700 120HP<br>L1H1 | 2.0 TURBO<br>3100 145HP<br>L2H1 | 1.5 TURBO<br>2900 100HP<br>L1H1 | 1.5 TURBO<br>2900 100HP<br>L2H1 |  |  |  |  |
| Capacity  |  | 1499cc  |                                 | 1499cc                          | 1997cc                          | 1496cc                          | 1997cc                          | 1496cc                          | 1496cc                          |  |  |  |  |
| Maximum power                                   | 100hp (75kW) @ 3500rpm 120hp (88kW) @ 3500rpm 145hp (106kW) @ 3750rpm 120hp (88kW) @ 3750rpm 100hp                                     |   |                                 |                                 |                                 |                                 |                                 | 100hp (75KW                     | /) @ 3500rpm                    |  |  |  |  |
| Maximum torque                                  | 270Nm (199 lb.ft) @ 1600rpm 300Nm (221 lb.ft) @ 340Nm (251 lb.ft) @ 2000rpm 300Nm (221 lb.ft) @ 1750rpm 340Nm (251 lb.ft) @ 270Nm (199 |   |                                 |                                 |                                 |                                 |                                 | 270Nm (199 lb                   | .ft) @ 1600rpm                  |  |  |  |  |
| Configuration                                   |  | 4 cylinders, 4 valves per cylinder, double overhead camshafts |                                 |                                 |                                 |                                 |                                 |                                 |                                 |  |  |  |  |
| Transmission                                    |  | 6-speed manual  |                                 |                                 |                                 |                                 |                                 |                                 |                                 |  |  |  |  |
| Fuel / induction system                         |  |   |                                 | High pressure                   | e turbo charged direct          | fuel injection                  |                                 |                                 |                                 |  |  |  |  |
| Fuel tank capacity                              |  |   |                                 | 70                              | litres (22.5 litres AdBl        | lue)                            |                                 |                                 |                                 |  |  |  |  |
| Emission compliance                             |  |   |                                 |                                 | EURO 6d (6.3)                   |                                 |                                 |                                 |                                 |  |  |  |  |
| Service interval                                |  |   |                                 | 40,000km or                     | 2-years (whichever o            | ccurs soonest)                  |                                 |                                 |                                 |  |  |  |  |
| Steering  |  |   |                                 | Speed-sensit                    | tive electric power-ass         | sisted system                   |                                 |                                 |                                 |  |  |  |  |
| Brakes  |  | А   | nti-lock braking syste          | em (ABS): Electronic St         | ability Programme (ES           | SP): Electronic Brake Fo        | orce Distribution (EBF          | D)                              |                                 |  |  |  |  |
| Fuel economy (litres/100km)* Combined low: high | 6.3: 7.4   | 6.3: 7.4  | 6.3: 7.4                        | 7.1: 7.7                        | 6.7: 7.6                        | 7.1: 7.7                        | 6.7: 7.6                        | 6.3: 7.4                        | 6.3: 7.4                        |  |  |  |  |
| CO2 emissions (g/km)* Combined low: high        | 165: 194   | 165: 194  | 165: 194                        | 159: 177                        | 176: 200                        | 159: 177                        | 176: 200                        | 165: 194                        | 165: 194                        |  |  |  |  |
| WEIGHTS   |  |   |                                 |                                 |                                 |                                 |                                 |                                 |                                 |  |  |  |  |
| Gross Vehicle Weight (KG)                       | 2635   | 2830  | 2830                            | 2660                            | 3100                            | 2660                            | 3100                            | 2830                            | 2830                            |  |  |  |  |
| Maximum Indicative Payload (KG)                 | 975  | 1170  | 1060                            | 1079                            | 1458                            | 1079                            | 1458                            | 1170                            | 1060                            |  |  |  |  |

E & OE November 2022. \*Fuel consumption figures are determined according to the WLTP test cycle. The fuel consumption you achieve under real life driving conditions and CO2 produced will depend upon a number of factors, including the accessories fitted after registration, variations in driving styles, weather conditions and vehicle load. Only compare fuel consumption and CO2 with other vehicles tested using the same technical procedures. For more information contact your local Opel Dealer. All diesel models feature Bluelnjection. Vehicles with Bluelnjection technology will need regular AdBlue® top-ups also between servicing requirements. An indicator integrated into the on-board computer will warn you when you need to top up. More information see www.opel.ie/adblue. In accordance with regulations R (EC) No. 715/2007 and R (EC) No. 692/2008 (in the versions respectively applicable).

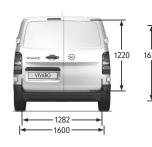



# **DIMENSIONS AND CAPACITIES**

### **L1 DIMENSIONS**









### **L2 DIMENSIONS**

